# Foster ==



# **Sink Elettra**

Kitchen Sinks Code: 5812 062



## **DETAILS**

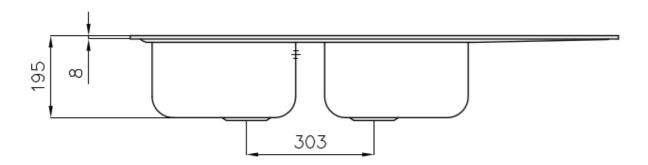
Edge/Installation Type	Standard (8 mm Edge)
Finish	Foster brushed
Material	AISI 304 stainless steel
Texture	Foster brushed
Base	80-90 cm
Dimensions	1160x500 mm
Standard fittings	Fixing hooks, gasket, drain, overflow and siphon, boxed packing
Mixer holes	1 standard hole - 2nd hole on request
Built-in hole	1140x480 mm

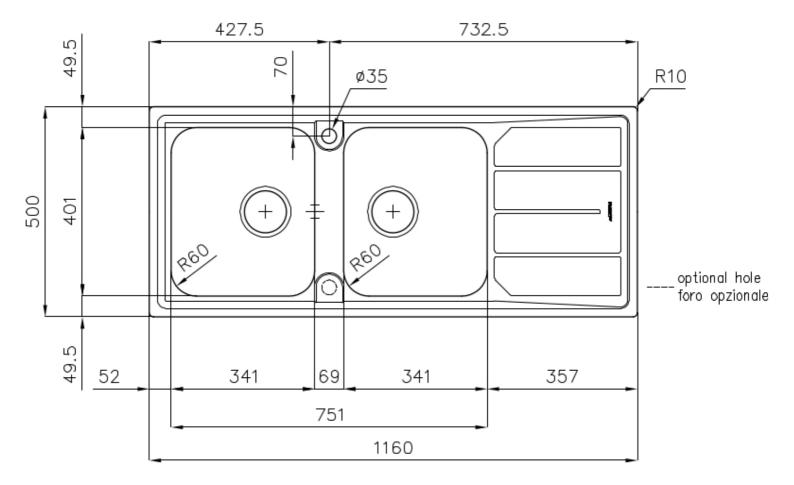


Drainer	Yes
Width	116 cm
Bowl dimension	341x400mm
Number of bowls	2 bowls
Waste fitting	3,5" drain
FEATURES	
2nd / 3rd hole availaible	The sink can be customized with the execution on request of additional holes, usable for double-hole mixers, for remote controlled drains or for the installation of soap dispensers. The positions are marked on the drawings with dotted line holes.
Added value	Foster uses steel thicknesses higher than those used on average by other manufacturers. This is how, thanks to our long experience, we know how to make sinks of superior quality and with a better resistance to aging.
Basket 3,5" waste fitting	The drain is equipped with a large 3.5" drain, with the practical basket cap that prevents the discharge of solid parts.
Sliding brackets	



## **TECHNICAL DATA**







# **GALLERY**





# **OPTIONAL ACCESSORIES**



Glass chopping board



**HPDE** Chopping board



Iroko-wood chopping board



Iroko-wood sliding chopping board



Stainless steel basket



Stainless steel plate rack



White bowl



## **RECOMMENDED PAIRINGS**



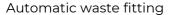


Mixer Tap F2000 - Basso

Mixer Tap Luisa

## **OPTIONAL AUTOMATIC WASTE FITTINGS**







Automatic waste fitting



LIRA automatic waste fitting